

Engineering . Manpower . Outsourcing

### Talent on Demand

aarv



Investor Presentation | May 2024

<sup>2</sup> Snapshot

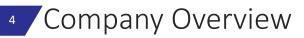






# Company Overview



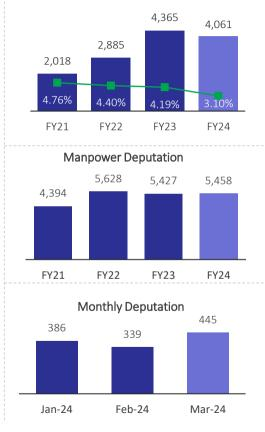






- Incorporated in 1987, Aarvi Encon pioneered the concept of Technical staffing services in India.
- Starting from humble beginnings it is now one of the largest Technical staffing solutions company with more than 5,000+ engineers/ technical personnel on payroll and working at the client location.
- Aarvi is India's leading technical staffing company, which specializes in providing expert engineering staffing solutions.
- Services Offered include Deputation of Technical Staffing, Project Management, Construction supervision, Inspection Services, Pre-Commissioning & Commissioning Assistance and O&M Services.
- Aarvi offers services that are highly effective and affordable, giving significant cost savings to clients.
- The company has deployed over 30,000 personnel since inception and has a current deployed team strength of more than 4,500 professionals.
- It has leveraged its track record in India to successfully expand its operations internationally, providing a wide range of engineering services on various international projects, particularly in the UAE, and United Kingdom.
- The company has an esteemed clientele list including marquee names like, Larsen & Turbo Industries, Cairn, Reliance Industries Limited, Engineering India Limited, Indian Oil, Technip etc.

#### Operational Revenue (INR Mn) & EBITDA Margin (%)



## Board of Directors







More than 45 years experience and excellent track record in design, development, construction and operation of process plants in India and Internationally
Previously working with various Engineering, Lubricant, Petrochemical, and Pharmaceutical companies such as Merck Sharp & Dohme India Ltd
Mr. Sanghavi recently was recognized in the list of India's Top 100 Great People Managers by the Great Manager Institute in association with the Forbes India.

#### Jaydev Sanghavi - Executive Director and CFO



- Chemical Engineering Graduate from Mumbai University and joined Aarvi 26 years ago
- Played a crucial role in developing strategic Business Tie-ups and delivering several large & complex projects successfully
- In 1996 he identified a niche Business Opportunity in the project consulting of HR and thus came about a Manpower (Temp) Supply division which he heads today
- He has been instrumental in growth of the Company. Under his leadership the company has become largest Technical Staffing company in India with offices at major location in India. He is also instrumental in various tie ups/ association in Saudi Arabia, Kuwait, and Malaysia

#### Padma V Devarajan - Independent Director



- PhD (Tech), is Professor in Pharmacy and former Head, Department of Pharmaceutical Sciences and Technology at the Institute of Chemical Technology (ICT), Mumbai
- She is consultant to the Pharmaceutical and Allied Industry both national and international, and also on the Advisory board of Pharmaceutical Companies.
- She has served as Board Member, Member on the Board of Scientific Advisors,

and Chair of the Young Scientist Mentor Protégé Sub-committee of the Controlled Release Society Inc., USA and Chair- Outstanding Paper Award Committee, Drug Development and Translational research.

#### Devendra Jashwantrai Shrimanker - Independent Director



• Devendra is a chartered accountant and a fellow member of Institute of Chartered Accountants of India. He has more than 28 years of experience in the field of accounting, auditing, taxation and advisory services. He has served as advisors to many PSU's and private Itd companies, HNI's and family managed business groups

#### Sonal Nitin Doshi - Independent Director



- A solicitor practicing mainly in civil and corporate laws since 1991
- Part of the external committee of Larsen & Toubro Limited, L&T Infotech, Thyssenkrup India Pvt. Ltd and Macleods Pharmaceuticals Ltd to deal with complaints filed under the Sexual Harrassment of Women at Workplace (Prevention, Prohibition and Redressal) Act, 2013

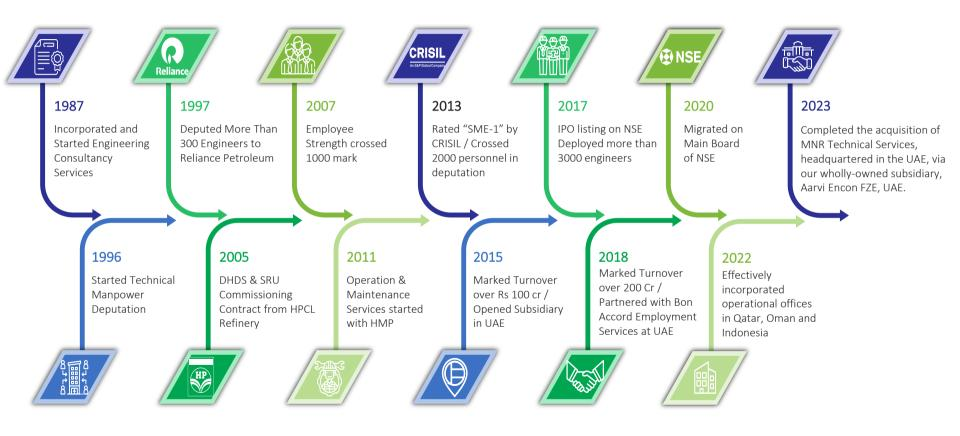
#### Ramamoorthy Ramachandran-Independent Director



- He is a Chemical Engineer with 40 years of experience in Oil Gas Downstream Industry.
- He was a board member at Bharat Petroleum Corporation Ltd. and Bharat Oman Refineries Ltd.
- Currently,he is the member of the Scientific Advisory Committee on Hydrocarbons of MOP&NG, Govt of India and Advisor to the Executive Board, Detect Technologies Private Limited







## Awards & Certifications



		<b>Business Today</b>	FRANCHISE INDIA Empowering Change Since 1999	CAIRN
NOCIL Award from Indian Institute of Chemical Engineers - 1993	CDC National Award for Excellence in Consultancy Services from Consultancy Development Centre - 1997	Yes Bank Star SME Award from Business Today - 2011	Small Business Awards from Franchise India Holdings Limited - 2012	HSE Excellence Award in recognition for Safe Contractor from Cairn India Limited - 2013
<b>Inc.<u>50</u></b>		<b>W RLDWIDE</b> Business Review	Chisi.	The CEO Magazine
SME Business Excellence Award 2014 from Times Group, Dun & Broadcasting and Federal Bank - 2014	CFBP Jamnalal Bajaj Award for Fair Business Practice for 2015 given by late President Dr. APJ Abdul Kalam	India Business Excellence Award from Worldwide Business Review - 2017	Crisil SME-1 Rating indicates "Highest Creditworthiness" - 2013	Certificate of Excellence For "25 Fastest Growing BPM Companies in India"



CFBP – Jamnalal Bajaj Award for Fair Business Practices in 2014 - Presented by Shri Dr. APJ Abdul Kalam, Former President of India

takes scant pleasact

Cutomer .



Mr. Sanghavi has received gold medal award from All India Achievers & Research Academy for outstanding Achievements & Excellence in chosen field of activity at Bangalore in the year 2019



Mr. Virendra D. Sanghavi was recognized in the list of India's Top 100 Great People Managers by the Great Managers Institute in association with the Forbes India in the year 2019



Aarvi Encon was recognized among the top 10 industrial operation & maintenance service providers 2021 by Industry Outlook

### Industries We Serve





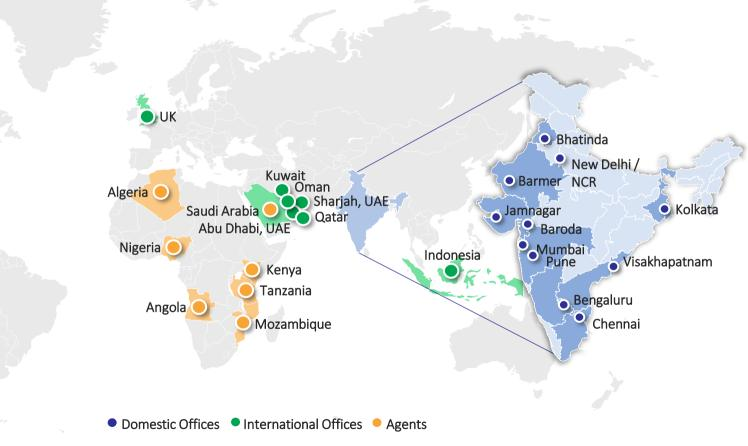












### <sup>11</sup> Aarvi Advantages



**Experienced Management** 

Marquee Clientele – Reliance, Indian Oil, Cairn, TechnipFMC , Larsen& Tourbo, HMEL.

Pan India Presence

Catering to diversified sectors

Providing Fast and Quality Manpower

HSE Policy – Health Safety and Environment Policy Asset Light Model

Flexible Hiring Business Model

Focus on core competencies

Delivering Significant Cost Savings

Government Statutory compliant

### <sup>12</sup> Future Growth Strategy





of business from existing clients by supplying additional manpower and identifying cross selling and up selling opportunities.

Increase the wallet share



Dedicated international sales team focusing on international deputation of manpower to develop a stronger international presence.



Constant focus on meeting quality standards and compliance.



Digitalisation of various processes to have contactless operations management.



Venture into new industry verticals like Automobile, Marine, Airports, Ports, Defence, Healthcare.



Diversifying expertise and service offering across the engineering value chain.



Provide manpower services to new clients in existing verticals.



Constant efforts on better talent Acquisition to attract and retain talented professionals.



Improving efficiencies by enhancing domain knowledge and achieving operational excellence.



# Business Overview



### **Business Overview**

- Aarvi provides engineers /designers/technicians right from conceptualization of the project to Design to ٠ Construction to Pre-commissioning & Commissioning to Operations and Maintenance of the plant.
- It can also mobilize large manpower for shutdown assignment of 15 days to a few months. •
- Aarvi has a large in-house database i.e. more than 800.000 resume data base and a very strong referral ٠ program to attract talent from the industry.
- Its recruiters are well trained and can identify the candidates meeting the client's project requirements. ٠
- The company targets sectors like oil & gas, power, LNG, PNG, refinery, petrochemical, pipeline, wind • power, solar power, offshore, E&P, infrastructure, ports & terminals, telecom, fertilizers, cement, automobile, metro & monorail, railway, metals and minerals, information technology.

#### Niche Area of Service



#### Placements 0 10% Manpower 0&1 Outsourcing 16.1 83.81% Manpower Outsourcing • O&M • Placements FY24 Industry Wise Revenue Construstions 0.81% Chemicals 4.03% Others 0.24% Petrochemicals 7.94 Renewable 8.55

Engineering

Chemicals

Oil & Gas

Others

Petrochemicals



Renewable

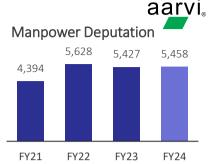
Constructions

#### FY24 Business Mix

aarvi

### <sup>15</sup> Technical Manpower Deputation & Placement





- Aarvi has completed manpower deputation for large requirements of engineers and technicians all over the world.
- Has accomplished trust and strong reputation from esteemed clients to garner long standing repeat business.
- Aarvi has deployed Technical Manpower of about 6,000 plus qualified and experienced engineers in various fields like project management, construction, planning, safety, procurement, inspection, testing and commissioning.

#### **Project & Engineering**

- Process
- Civil & Structural
- Electrical
- Instrumentation & Control
- Mechanical (Static & Rotary)
- Material Handling Equipment's
- Piping & Stress
- Project / Site Engineering
- Planning
- QA/QC (CSWIP / AWS)
- Procurement & Expediting
- Construction Engineers
- HSE

Start up Pre-Commissioning, Commissioning

- Commissioning Engineer
- Commissioning Supervisor
- DCS / Panel
   Operator
- Plant & Process
   Operator

#### Shutdown / Turnaround

- Managers / Coordinators
- Maintenance Engineers (M / E / I / C)
- Planners
- Safety Engineers / Officers
- Refractory Engineers
- QC / Painting / Coating / API Inspectors
- Supervisors
- Operator
- Technicians (M / E / I / C)

### <sup>16</sup> Case Study : Manpower Outsourcing





L&T is India largest engineering contracting company. Aarvi was sole supplier of engineers to L&T - ECC for Reliance Refinery Project. The company deputed 140 piping engineers to supervise pipe fabrication and erection work. Aarvi has also been associated for commissioning assistance of various refineries like CPCL, BPCL, IOCL.

Daelim Engineers & Constructors is one of the world's largest engineering, procurement and construction services organizations. Daelim E & C has given Aarvi Encon contract for supply of contract employees.

**GAIL India** is largest gas producing and distribution public sector company. Aarvi had deputed process Operators and technicians to operate and maintain LPG recovery plant at Usar and Vaghodia.

Toyo Engineering is large engineering consultancy company.

Aarvi had deputed Engineers to multiple project sites like Toyo, Chamabal Fertilizer, Manglore Refinery, Coromondal Fertilizer,Oswal Chemical & Fertilizer, Oswal Chemical & Fertilizer, GSPC LNG among others.

## Engineers were deputed having following background :

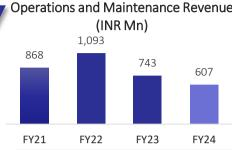
- Piping Design/ Construction Supervision / Inspection
- DCS / Panel Operation
- Plant Operation
- Engineers (Mechanical / Safety)
- Mechanical Construction Supervision and Equipment erection
- Instrumentation Construction Supervision
- Process Operation
- Mechanical Maintenance work
- Electrical Engineers & Technicians

### <sup>17</sup> Operations and Maintenance





- Aarvi Encon is the leading O&M company in India for providing O&M Services & Solutions for Solar Energy, Pipeline & Oil & Gas industry. Presently, 16% of the business comes from O&M activities, which garners a higher margin.
- The company understands the specific requirements and challenges of various industries that it has experience in deploying manpower for and hence has become the preferred partner for O&M services for many of its clients.
- By continuously being updated on the latest technologies being implemented in the Solar Energy, Pipeline & Oil & Gas industry, so that we can successfully identify and hire professionals who have mastered these technologies and have implemented them in their previous projects.
- The Company's clientele in O&M services include esteemed companies like HPCL, GSPC, Cairn, GSPL among others.



#### **Operations and Maintenance**

- Managers / Coordinators
- Maintenance Engineers (M / E / I /C)
- Planners
- Safety Engineers / Officers
- Refractory Engineers
- QC / Painting /Coating / API Inspectors
- Supervisors
- Operator
- Technicians (M/E/I/C)

### <sup>18</sup> Case Study : HPCL Mittal - Crude Tank Terminal





**HPCL Mittal Pipelines Limited** operates Crude oil Terminal and Cross Country Transportation of oil from Mundra; Gujarat to Bathinda; Punjab for transporting the Crude Oil to HMPL Guru Gobind Singh Refinery of 9 MMTPA

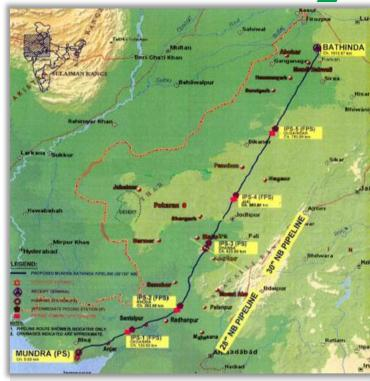
Mundra Terminal Consist of 8,40,000 KL Storage Capacity and Receiving Terminal, Bhatinda has a Storage Capacity of 2,40,000 KL with in between pumping station

#### Aarvi has been Operating & Maintaining Terminals & Pumping stations:

- There has been zero spillage of crude oil
- 100% manpower at site to take care of O & M activities round the clock.
- Supported for localization of maintenance of imported pumps and motors
- Saved more than USD 40,000
- More than 98% equipments are up & running

#### Major Activities:

- Operation Support of Tank Farm, Pumping Station & Receiving station
- Station Equipment's & Tank Farm Maintenance



#### Locations:

- Mundra Tank farm
- IPS 2
- IPS-3 Dhansa O&M
- IPS 4 Jodhpur
- Receiving Terminal Bhatinda O&M



# Industry Overview

## <sup>20</sup> Staffing Industry





#### Temporary/Flexi Staffing

- Firms which retain workers & supply temporary workforce to other companies for specific assignments.
- \_\_\_\_\_

**Benefits to Customers** 

- Flexibility in Workforce Plan
- Focus on Core Business
- Compliance Efficiency
- Budget Efficiency
- Hiring Niche Skillset
- Ad hoc availability

#### **Benefits to Flexi Workers**

- Appointment Letter
- Standardized Pay
- Digital Payment
- Statutory Benefits
- Insurance and Medical Benefits
- Experience Gain
- Skill Improvement

#### **Benefits to Government**

- Less Unemployment
- Revenue from GST
- Increased Formal Employment
- Improved Compliance
- Skill Improvement

- This is the largest segment with a market share of 75% primarily because of pass through salary costs included in the revenue of such firms.
- The staffing industry in India has grown to an extraordinary level, especially in the area of a third-party payroll service provider. The Indian staffing market is currently a USD 10 billion industry, growing at 28% YoY. It is poised to become one of the largest by 2030.
- Temporary or contract-based work is on the rise as many of the top talents are taking up freelancing or on contract jobs, in this process, staffing firms will play a pivotal role in easing the relationship between freelancers & their clients.
- In 2023, nearly 15% of the world's growth is forecasted to come from India. These growth projections are partially based on the economy's resilience, which can be observed in how quickly private consumption rebounded, while the government's capital expenditure, which surged by 63.4% in the first eight months of FY23 was also a major contributor.

#### Customer

• Customers signs agreement with flexi staffing companies where the later supplies flexi workforce.

#### **Flexi Staffing Companies**

• Staffing companies hire workers and send them as flexi workforce to meet client requirements. Staffing companies take care of the salaries and benefits of these workers.

### <sup>21</sup> Engineering Industry





- India's engineering sector has witnessed a remarkable growth over the last few years driven by increased investment in infrastructure and industrial production. India, on its quest to become a global superpower, has made significant stride towards developing its engineering sector. The Government has appointed Engineering Export Promotion Council (EEPC) as the apex body in charge of promotion of engineering goods, products, and services from India.
- The turnover of capital goods industry in India is expected to grow to INR 8.05 lakh crore (USD 115.17 Billion) by 2025.

#### Investments

• The engineering sector in India attracts immense interest from foreign players as it enjoys a comparative advantage in terms of manufacturing cost, technology, and innovation. The above, coupled with favorable regulatory policies and growth in the manufacturing sector, has enabled several foreign players to invest in India.  India's engineering R&D market will increase from USD 36 Billion in FY19 to USD 63 Billion by FY25. India needs INR 235 trillion (USD 3.36 trillion) worth of investments in infrastructure by 2029.

#### **Government Initiatives**

- The Indian engineering sector is of strategic importance to the economy owing to its intense integration with other industry segments. The sector has been de-licensed and enjoys 100% FDI. With the aim to boost the manufacturing sector, the Government has relaxed the excise duties on factory gate tax, capital goods, consumer durables and vehicles.
- Government has planned an investment of INR 100 lakh Crore (USD 1.43 trillion) in infrastructure sector over the next five years.

#### Road Ahead

- Turnover of capital goods industry is expected to increase to USD 115.17 Billion by 2025F. The Indian staffing market is currently a USD 10 billion industry, growing at 28% YoY. It is poised to become one of the largest by 2030. India needs INR 235 trillion (USD 3.36 trillion) of investment in infrastructure in the next decade.
- The export of engineering goods is expected to reach USD 200 billion by 2030.

## <sup>22</sup> Engineering Services to Drive the Growth





• Investments in India's oil and gas sector is likely to touch INR 2.5-3 trillion (USD 37.5-45 Billion) over the next few years, which will help raise the share of gas in the country's primary energy mix to 15% by 2030, as per British multinational oil and gas company BP Group.



- The engineering sector in India attracts immense interest from foreign players as it enjoys a comparative advantage in terms of manufacturing costs, technology and innovation.
- The engineering sector is a growing market. The export of engineering goods is expected to reach USD 200 Billion by 2030.



- India needs INR 31 trillion (USD 454.83 Billion) to be spent on infrastructure development over the next five years, with 70% of funds needed for power, roads and urban infrastructure segments.
- Government targets INR 25 Trillion (USD 376.53 Billion) Investment in infrastructure over a period of three years, which will include INR 8 trillion (USD 120.49 Billion) for developing 27 industrial clusters.



• India's manufacturing sector has the potential to touch USD 1 trillion by 2025. There is potential for the sector to account for 25-30% of the country's GDP and create up to 90 Million domestic jobs by 2025. Business conditions in the Indian manufacturing sector continue to remain positive.



# Financial Overview



### <sup>24</sup> Historical Consolidated Income Statement



Particulars (INR Mn)	FY21	FY22	FY23	FY24
Operational Income	2,018	2,885	4,365	4,061
Total Expenses	1,922	2,758	4,182	3,935
EBITDA	96	127	183	126
EBITDA Margins (%)	4.76%	4.40%	4.19%	3.10%
Other Income	23	12	13	23
Depreciation	10	10	12	13
Finance Cost	6	7	18	15
Exceptional Items	-	-	9	-
РВТ	103	122	157	121
Тах	(2)	1	12	8
Profit After tax	105	121	145	113
PAT Margins (%)	5.20%	4.19%	3.32%	2.78%
Other Comprehensive Income	(3)	5	11	0
Total Comprehensive Income	102	126	156	113
Diluted EPS (INR)	7.08	8.16	9.79	7.65

### <sup>25</sup> Consolidated Balance Sheet



Particulars (INR Mn)	FY22	FY23	FY24
EQUITIES & LIABILITIES			
Shareholder Funds	947	1,081	1,167
(A) Share Capital	148	148	148
(B) Other Equity	799	933	1,019
Non-Current Liabilities	19	8	18
(A) Financial Liabilities			
i. Others	16	4	15
(B) Deferred Tax Liabilities	3	4	3
Current Liabilities	524	495	525
(A) Financial Liabilities			
i. Borrowings	65	34	97
ii. Trade Payables	102	102	80
iii. Others	245	212	237
(B) Other Current Liabilities	112	146	107
(C) Provisions	0	1	4
GRAND TOTAL - EQUITIES & LIABILITIES	1,490	1,584	1,710

Particulars (INR Mn)	FY22	FY23	FY24
ASSETS			
Non-Current Assets	447	451	365
(A) Property, Plant and Equipment	98	96	90
(B) Goodwill on Consolidation	2	2	3
(C) Other Intangible Assets	1	3	4
(D) Intangible Asset Under Development	-	-	-
(E) Financial Assets			
i. Loans and Advances	24	23	24
ii. Others	183	145	155
(F) Deferred Tax Asset	2	2	1
(G) Other Non-Current Assets	137	180	88
Current Assets	1,043	1,133	1,345
(A) Financial Assets			
i. Investments	3	4	4
ii. Trade Receivable	810	950	830
iii. Cash and Cash Equivalents	51	44	107
iv. Other Bank Balances	22	23	126
v. Loans and Advances	4	8	19
vi. Others	135	80	226
(B) Other Current Assets	18	24	33
GRAND TOTAL- ASSETS	1,490	1,584	1,710

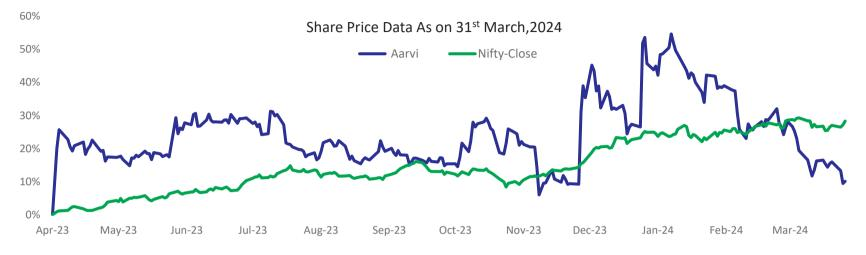
<sup>26</sup> Key Metrics





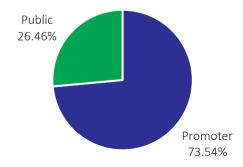
### <sup>27</sup> Capital Market Data





Price Data (As on 31 <sup>st</sup> March, 2024)	
Face Value	10.00
Market Price	119.20
52 Week H/L	183.9/102.1
Market Cap(Mn)	1,762.25
Equity Share Outstanding (Mn)	14.78
1 Year Avg Trading Volume ('000)	34.77

#### Shareholding Pattern (As on 31<sup>st</sup> March, 2024)







#### Aarvi Encon Limited

No representation or warranty, express or implied, is made as to, and no reliance should be placed on, the fairness, accuracy, completeness or correctness of the information or opinions contained in this presentation. Such information and opinions are in all events not current after the date of this presentation. Certain statements made in this presentation may not be based on historical information or facts and may be "forward looking statements" based on the currently held beliefs and assumptions of the management of Aarvi Encon Limited, which are expressed in good faith and in their opinion reasonable, including those relating to the Company's general business plans and strategy, its future financial condition and growth prospects and future developments in its industry and its competitive and regulatory environment.

Forward-looking statements involve known and unknown risks, uncertainties and other factors, which may cause the actual results, financial condition, performance or achievements of the Company or industry results to differ materially from the results, financial condition, performance or achievements expressed or implied by such forward-looking statements, including future changes or developments in the Company's business, its competitive environment and political, economic, legal and social conditions. Further, past performance is not necessarily indicative of future results. Given these risks, uncertainties and other factors, viewers of this presentation are cautioned not to place undue reliance on these forward-looking statements. The Company disclaims any obligation to update these forward-looking statements to reflect future events or developments. This presentation is for general information purposes only, without regard to any specific objectives, financial situations or informational needs of any particular person. This presentation does not constitute an offer or invitation to purchase or subscribe for any securities in any jurisdiction, including the United States. No part of it should form the basis of or be relied upon in connection with any investment decision or any contract or commitment to purchase or subscribe for any securities. None of our securities may be offered or sold in the United States, without registration under the U.S. Securities Act of 1933, as amended, or pursuant to an exemption from registration there from.

This presentation is confidential and may not be copied or disseminated, in whole or in part, and in any manner.

#### Valorem Advisors Disclaimer:

VALOREM ADVISORS

Valorem Advisors is an Independent Investor Relations Management Service company. This Presentation has been prepared by Valorem Advisors based on information and data which the Company considers reliable, but Valorem Advisors and the Company makes no representation or warranty, express or implied, whatsoever, and no reliance shall be placed on, the truth, accuracy, completeness, fairness and reasonableness of the contents of this Presentation. This Presentation may not be all inclusive and may not contain all of the information that you may consider material. Any liability in respect of the contents of, or any omission from, this Presentation is expressly excluded.

Valorem Advisors also hereby certifies that the directors or employees of Valorem Advisors do not own any stock in personal or company capacity of the Company under review.

#### For further details, please feel free to contact our Investor Relations Representatives:

**Mr. Anuj Sonpal Valorem Advisors** Tel: +91-22-4903 9500 Email: <u>aarvi@valoremadvisors.com</u>





# Thank You